

VariStroke-GI

Single-Acting Electro-hydraulic Actuator with Optional Trip Function

Applications

The VariStroke-GI is a family of linear electrohydraulic actuators that are designed to provide the linear actuation force to operate steam turbine control valves, valve racks, and Trip & Throttle Valves (T&TV). This single-acting actuator family is intended for use on mechanical drive or generator-drive steam turbines, and uses a low-pressure hydraulic oil source (typically turbine lube oil) to provide its output shaft force.

As a product family, users can customize their order to ensure their ordered actuator has the correct bore, length, configuration, shaft threads, and return spring force to meet their specific application.



Single-acting actuators utilize an internal or external return spring to force the output shaft and connected valve to a safe closed position upon a shutdown event and have several advantages over double-acting actuators including fail-safe action as well as not requiring the use of expensive accumulators.

Optionally users can order VariStroke-GI actuators with or without an integrated fastacting dump valve. This dump valve is designed to quickly drain oil. Depending on the application these dump valves can be driven directly from the VariStroke-GI servo or from the turbine shutdown system.

Available Models

Typical Applications

- Single acting integrated power cylinder
- Single acting remote power cylinder
- Single acting integrated power cylinder with simplex dump valve
- Single acting remote power cylinder with simplex dump valve
- Single acting integrated power cylinder with dump valve ports
- Single acting remote power cylinder with dump valve ports

- Steam Turbine Control Valves
- Steam Turbine Control Valves requiring fast slew rates
- Steam Turbine Trip & Throttle Valves requiring fast slew rates
- Steam Turbine Control Valves requiring fast slew rates
- Steam Turbine Trip & Throttle Valves requiring dual or triple redundant dump valves

The VariStroke-GI actuator's robust design (corrosion resistant materials, single moving rotary valve, 50 lbs. chip shear force, and self-cleaning port design) make it ideal for challenging applications where dirty or contaminated oil may be present.

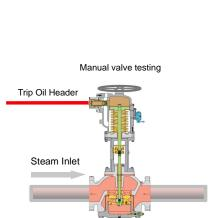
The VariStroke-GI also has redundant features which make it ideal for critical steam turbine applications where turbine up-time and availability are essential. This linear actuator can be configured to accept simplex or dual-redundant position demand inputs, and then select the correct input to follow. This linear actuator's dual-redundant 4–20 mA demand inputs and dual-redundant MLDT (magnetostrictive linear displacement transducer) shaft position sensors allow it to continue to operate even with demand input or feedback sensor failures, ensuring extend run-times between forced outages.

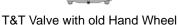
Applications

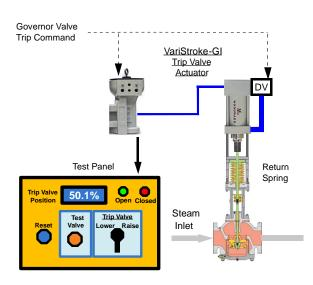
- Steam Turbine Control Valves
- Steam Turbine Trip & Throttle Valves
- Available with and without dump valves
- Fast slew rates/times
- Dirt-tolerant design
- Variable/ configurable shaft stroke lengths
- Precise position control
- Side-load tolerant
- Integrated driver
 - Two 4–20 mA
 demand inputs
 Included valve flow
 - Included valve flow linearization table
- Redundant MLDT position sensors
- Hydraulic cushions included in power cylinder
- Configurable/
 electric valve rack
 seat cushion
- Includes partial stroke test function (when used on TTVs)
- Models available for Hazardous Locations

In turbine retrofit applications, the VariStroke-GI is designed to directly replace both existing antiquated servo system and power cylinder. This saves costly repairs to existing and aging servos, eliminates the difficulty of obtaining spare parts for obsolete equipment, and reduces calibration time and difficulty.

In T&TV applications the VariStroke-GI can be used to replace old problematic hand valve operated actuators which can stick, break or be difficult to accurately adjust during turbine starts. The VariStroke-GI can be configured to accept manual reset, raise/lower, and partial stroke test commands. Both an analog 4-20mA signal as well as discrete min & max indication output signals make it easy to for operators or the plant DCS to verify T&TV position and health. Turbine owners have expressed that related T&TV hand-wheel to hydraulic VariStroke-GI actuation benefits are operator safety, turbine availability, and plant atomization.







T&T Valve with new Hydraulic Actuator

Figure 1. Example T&TV Hand-Wheel to Hydraulic Actuator Conversion

Description

The VariStroke-GI is a linear electro-hydraulic actuator that utilizes a power cylinder with a fail-safe return spring (internal and or external) to force the actuator and connected valve closed during normal operation as well as during a turbine shutdown event. This actuator's integrated electronic driver module, servo valve, and position feedback sensors (MLDTs) function together to precisely control steam turbine control and trip valves.


This actuator's special digital controller architecture allows it to perform very stable position control during normal conditions, and respond in milliseconds to desired valve step changes during system or plant transients. As a means of protecting the turbine, an internal valve-return spring forces the actuator to a failsafe position to safely close turbine control valves upon any internal unit failure (electrical input power failure, position sensor failure, processor failure, etc.).

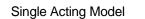
The VariStroke-GI actuator is a product family with different models available for purchase depending on the force, stroke, and redundancy required. This actuator is available with standard bore diameters, standard stroke ranges, and with double acting (pressure return) or double-acting spring assist (pressure and spring return) operation. The VariStroke's unique "variable stroke" capability also allows users to customize/set the actuator's exact stroke length (no less than 50% of mechanical stroke) in the field to meet their required application. The VariStroke-GI is factory and/or field configurable via a computer-based service tool.

Designed to interface directly with turbine controllers and Plant DCSs, the VariStroke-GI also includes a 4–20 mA output channel to indicate output shaft position, and uses isolated relay outputs to indicate, alarm, shutdown, conditions and minimum and maximum shaft position The total installed cost for this fully integrated actuator is low because complete assembly and extensive testing is performed at the factory. This greatly reduces OEM and enduser fabrication time, testing time, and site assembly time.

Depending on the application, the VariStroke-GI actuator can be ordered in a variety of configurations. Refer to Figure 2 below to understand the available configurations.

Released Woodward 03464 p.3







Single Acting Model with **Dump Valve Ports**



Single Acting Model with Dump Valve



Single Acting Model with Remote Cylinder



Single Acting Model with Remote Cylinder Dump Valve Ports



Single Acting Model with Remote Cylinder & Dump Valve

Figure 2. Available VariStroke-GI Models

Features

Fast Acting Dump Valve — Users can order VariStroke-GI actuators with integrated fast-acting dump valves. When ordered in this configuration, a simplex fast acting dump valve is mounted to the failsafe end of the power cylinder and depending on the application can be driven directly from the VariStroke-GI servo or from the turbine shutdown system. Depending on the model ordered users can order dump valves to be mounted on the right or left side of the power cylinder.

Fast Acting Dump Valve Ports — Optionally, users can order VariStroke-GI actuators with dump valve ports only. When ordered in this configuration, the VariStroke-GI power cylinder includes ports with removable blanking plates allowing user to install and or connect their own dump valve assembly.

Note: this configuration allows users of more critical applications to easily connect dual or triple redundant trip block assemblies.

Dirt Tolerance — The VariStroke-GI actuator is specifically designed for steam turbine applications where turbine lube oil is also used to power the hydraulic turbine control valve actuator(s). Steam turbine applications can be extremely challenging for hydraulic control valve actuators as dirt, metal shavings, water, and other contaminants (Babbitt, ammonia, etc.) are common in such oil systems. Also due to the high temperatures at which steam turbines operate, turbine oil breakdown is common, resulting in the creation of a sludge-type substance and the varnishing of internal system components. However, the VariStroke-GI actuator is designed to operate reliably within such challenging applications. Its corrosion-resistant materials, single moving rotary valve, 50 lbs. of chip shear force, and self-cleaning port design allow it to operate in such applications without experiencing undesirable sticking or dragging.

Side Load Capability — A common problem with turbine actuators is oil leaking from their output shaft due to connection to valve rack linkages which have an arc-type of motion. This motion results in side loading of the actuator shaft, and after long periods may result in shaft-seal wear and resultant oil leakage. Designed for a continuous side load of up to 10% of actuator output, the VariStroke-GI actuator incorporates a high-force precision bearing and special seal technology on its output shaft to solve this typical application problem.

Hydraulic Cushions — To ensure long trouble free actuator life, VariStroke-GI models which utilize fast acting dump valves or dump valve ports also include hydraulic cushions on the fail-safe end of the power cylinder. This hydraulic cushion greatly slows the rate of travel of the power cylinder's output shaft and piston, softening how hard the piston and shaft strike their minimum (fail-safe) mechanical stop.

Soft Stop Capability — Turbine valve seat life is always a concern among turbine OEMs and owners. To assist with extending the life of turbine control valves (or valve racks) and their valve seats, the VariStroke-GI actuator includes a "Soft Stop" feature which allows users to optionally configure a point above the valve seat (mechanical stop) to slow the valve's rate of travel, thus softening how hard the valve rack strikes its valve seat (minimum mechanical stop) and lengthening the life of both the valve and the valve seat.

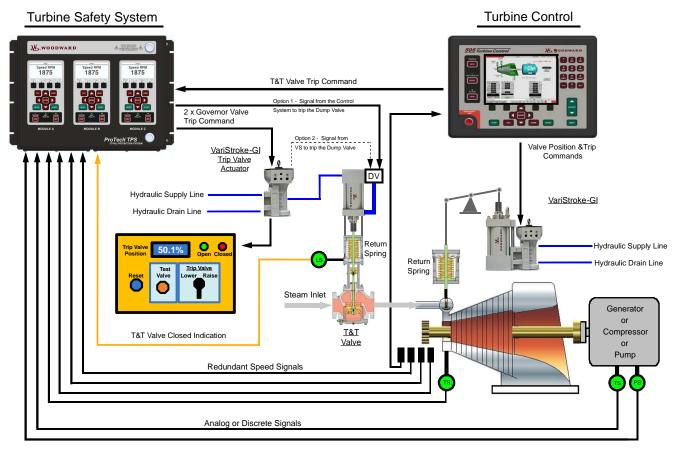


Figure 3. Typical VariStroke-GI Applications

Specifications

Performance

Position Accuracy: ±1% of full range Position Repeatability: ±0.5% of full range

Temperature Drift: 0.04%/°C

Failsafe Operation: Internal return spring on servo valve

Open Slew Rate: Configurable Slew Rate: up to 1140 mm/s

Configuration: Computer based Service Tool (RS-232 communications port)

Linearization table allows valve rack flow linearization

Physical

Available Model Stroke Range: 50.8-76.2-101.6-152.4-203.2-254-304.8 mm / 2-3-4-6-8-10-12 inches

Determined by model number (cylinder bore size & direction dependent)

Max Stall Force: Retract direction = 2300—14 200 kgf @ 34.5 bar / 5080—31 300 lbs @ 500 psi

Extend direction = 2850—17 800 kgf @ 34.5 bar / 6280—39 200 lbs @ 500 psi

Cylinder Dimensions: Determined by model number; available bore sizes 101.4-127-152.4-203.2-254 mm

(4-5-6-8-10 inches)

Cylinder Types: Single-acting (can be ordered with & without internal return spring)

Failsafe Direction: Extend or Retract (determined by model number)

Actuator Dimensions: Determined by configuration

Weight: Determined by model number

Mounting: Any attitude (bolt patterns & sizes are determined by model number)

Environmental

Operating Temperature Range: -40 to +85 °C (-40 to +185 °F) Operating Oil Temperature Range: +15 to +70 °C (+59 to +158 °F)

Shock: US MIL-STD-810C method 516.2, procedure 1 (10 G peak, 11 ms duration,

saw tooth waveform)

Vibration: US MIL-STD-810F, M514.5A, Cat. 4 (0.015 G²/Hz, 10-500 Hz, 1.04 Grms)

Ingress Protection: IP66 per IEC/EN 60529

Electrical

Input Supply: 18–32 Vdc @ 2.3 A steady state, 10 A peak (100 ms maximum)

Analog Input Signals: Isolated 4–20 mA (200 Ω input impedance) Analog Output Signal: 4–20 mA – maximum external load: 500 Ω

Discrete Inputs: Optically Isolated (requires 24 Vdc wetting voltage)

Discrete Outputs Rating: 0.5 A @ 24 Vdc

Service Tool Port: RS-232 communications

Hydraulic

Supply Pressure Range: 3.45 to 34.5 bar (50 to 500 psi)

Fluid Types: Mineral or synthetic or Fyrquel EHC-based oils may be used Recommended Oil Cleanliness: 24 to 40 pm nominal, 675 (ISO 4406 code 20/18/16 Class) max

Recommended Viscosity: 20 to 100 centistokes Fluid Ports: SAE J518 Code 61

Steady State Oil Consumption Max: 10.8 L/min @ 34.5 bar (2.8 US gal/min @ 500 psig)

Max Flow Rate: 249 L/min @ 5.5 bar / 65.8 US gal/min @ 100 psig

585 L/min @ 34.5 bar / 154.5 US gal/min @ 500 psig

Regulatory Compliance CERTIFICATIONS PENDING FOR NEW VARISTROKE MODEL

(Listings are limited only to those units bearing the appropriate Marking or Agency Information. See model number Compliance code)

European Compliance for CE Marking:

EMC Directive: 2014/30/EU ATEX Directive: 2014/34/EU

Zone 1: II 2 G, Ex db IIB T4 Gb Zone 2: II 3 G, Ex nA IIC T4 Gc IP66

Other European Compliance

Machinery Directive: Compliant as a partly completed machinery per 2006/42/EC

Pressure Equipment Directive: Compliant as "SEP" per Article 4.3 to 2014/68/EU

International Compliance

IECEx: Certified for use in hazardous locations

Zone 1: II 2 G, Ex db IIB T4 Gb Zone 2: II 3 G, Ex nA IIC T4 Gc IP66

North American Compliance

CSA: For use in Canada and the United States.

Class I, Div. 1, Groups C&D T4 and Class I, Div. 2 Groups A,B,C,D T4

See Technical Manual B35119 for additional information on Regulatory Compliance.

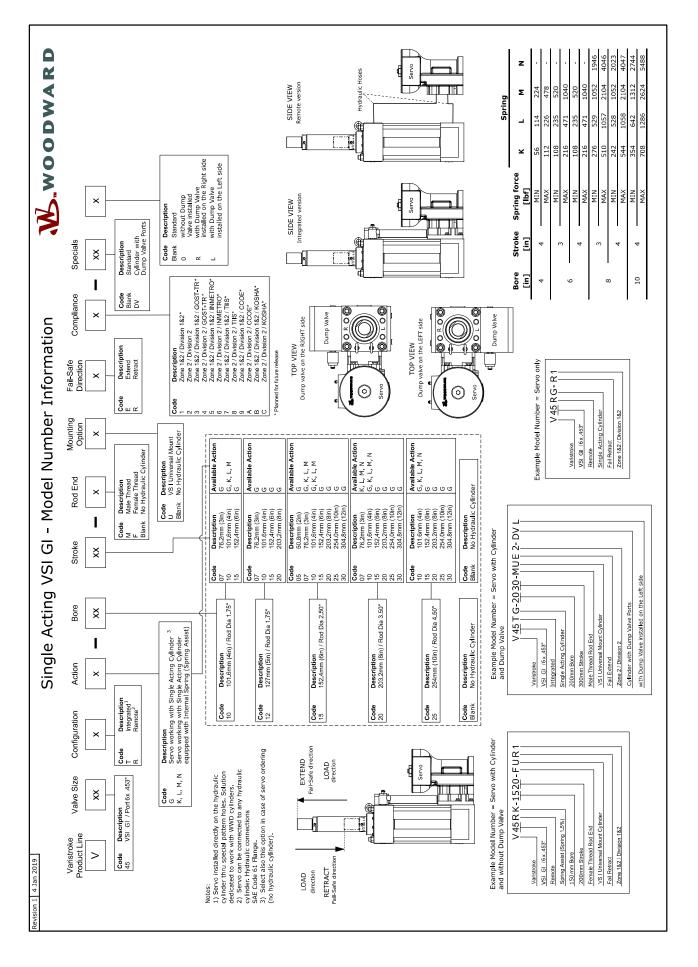


Figure 4. VariStroke GI Available Models / Ordering Number Encoder

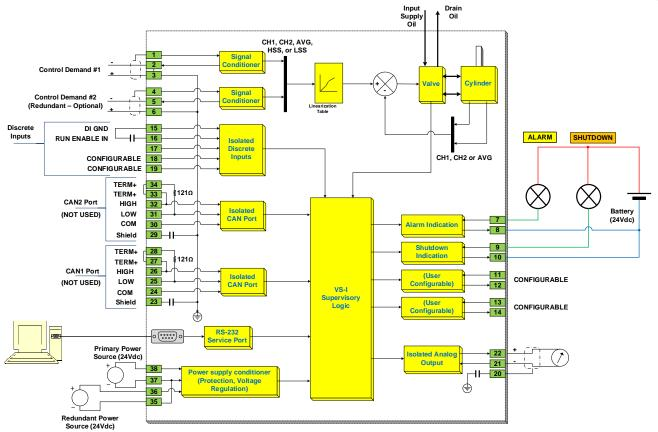


Figure 5. VariStroke-GI Interface

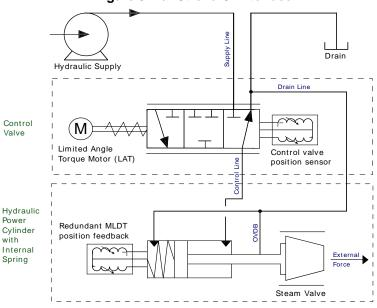


Figure 6. VariStroke-GI Hydraulic Diagram



PO Box 1519, Fort Collins CO 80522-1519, USA 1041 Woodward Way, Fort Collins CO 80524, USA Phone +1 (970) 482-5811

Email and Website—www.woodward.com

Woodward has company-owned plants, subsidiaries, and branches, as well as authorized distributors and other authorized service and sales facilities throughout the world. Complete address / phone / fax / email information for all locations is available on our website.

This document is distributed for informational purposes only. It is not to be construed as creating or becoming part of any Woodward contractual or warranty obligation unless expressly stated in a written sales contract.

Copyright © Woodward, Inc. 2019, All Rights Reserved

For more information contact:

