

# EGB-29P and EGB-58P

### **Governor/Actuator**

### **Applications**

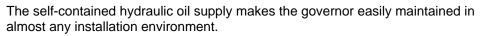
Use with Woodward analog or digital electronic controls that provide a proportional 20–160 mA signal to control dual fuel, diesel, and gasoline engines and gas and steam turbines driving electrical or mechanical loads.

The governor/actuator provides 39 or 79  $N \cdot m$  (29 or 58 lb-ft) work capacity to position fuel racks or linkage.

During normal operation, the electronic control and actuator section of the EGB regulates fuel to the prime mover.

Upon loss of electronic control signal, the standard EGB is adjusted to cause prime mover shutdown. An electronic, pneumatic, or manual starting device is then used to allow prime mover starting and operation under ballhead control. The ballhead section also regulates fuel if the control fails in such a manner as to call for maximum fuel.

The EGB Governor/Actuator can also be factory set to give maximum fuel (reverse action) on loss of electronic control signal.



## Description

Under electronic control, speed and droop adjustments are made to the electronics. Most electronic controls provide features for isochronous load sharing between engines. The electronics must be able to function in droop mode for units that are paralleled with an infinite bus or to dissimilar governors.

The ballhead portion of the EGB can be operated isochronously or with droop for single-unit or parallel applications. A droop-adjustment knob provides droop adjustment for the ballhead governor in parallel applications.

The load-limit control knob is used to adjust the maximum output position of the governor/actuator.



- Electronic hydraulic actuator
- Backup ballhead governor
- Single or parallel operation in droop or isochronous modes
- External droop and load limit adjustments
- Self-contained oil supply
- Output depends on pump pressure

### **Options**

### **Ballhead Assemblies**

Solid (standard) or spring driven-oil damped. Available in undamped natural frequencies of none, 180, 290, 400, 550 cpm.

#### **Solenoid Valve Shutdown**

The optional solenoid valve can be used for prime mover shutdown. Energize or de-energize to shutdown versions are available.

#### **Speed Adjusting Motor**

Permits remote, electric speed adjustment of the ballhead governor. The motor is series wound, split field, and available in most standard voltages. Optional switch contacts are useful for maximum and minimum indicator lights and/or motor limit switches.

### **Mode Switch**

Indicates electric governor in control.

#### **Oil Heat Exchanger**

A heat exchanger is used with the EGB Governor/ Actuator if high ambient temperatures or high drive speed cause oil operating temperatures greater than the oil manufacturer's temperature recommendation. Either integral or separate mounting is available. An oil cooler is generally recommended for EGB-29P with drive speed greater than 1200 rpm and EGB-58P with drive speed greater than 900 rpm.

#### **Booster Servomotor**

To save starting air, an air operated Booster Servomotor is available and can be connected to the governor/actuator for quick starting.

#### **Pneumatic, Manual Starting Devices**

A pneumatic or manually operated plunger lowers the actuator pilot valve. Oil pressure generated at cranking speed is allowed to move the terminal shaft in the increase direction so the engine can start.

### **Specifications**

1.00 inch 48 SAE serration. Shaft extends from both sides of the serv Rack indicator can be located on either side of the servo.		
30° maximum travel. Use about 20° travel between no load and full fuel. Relationship between engine torque output and terminal shaft travel must b nearly linear.		
1.9 L (2.0 qt) petroleum-based lubricating oil. Most synthetic oils are acceptable. Contact Woodward if in doubt. 20–65 CST (100 to 300 SUS) at operating temperature is recommended.		
-29 to $+93$ °C ( $-20$ to $+200$ °F) with proper viscosity oil.		
400 mA maximum allowable current. 20 to 160 mA normal operating signal. 10 or 14 pin connector, depending on governor options.		
±0.25% of rated speed. Adjustable 0% to 12% through the full 30° of terminal shaft travel in the ballhead section.		
Clockwise, counterclockwise, or both. 560 W (0.75 hp) at rated speed at normal operating temperature. 900 to 1100 rpm is recommended. 300 to 1200 rpm. (High drive speed may require an oil cooler.)		
Cast iron. Cast aluminum. About 70 kg (155 lbs) depending on options. Install vertically. Standard UG-40 extended base with 1.125-48 serrated or 0.188 x .094 keyway drive shaft.		

### Output

	Useful Work	Max Work	Stalled Torque	Oil Pump
EGB-29P	27 N∙m	39 N∙m	76 N∙m	938 kPa
	20 lb-ft	29 lb-ft	56 lb-ft	136 psi
EGB-58P	47 N∙m	71 N∙m	136 N∙m	1675 kPa
	35 lb-ft	52 lb-ft	100 lb-ft	243 psi

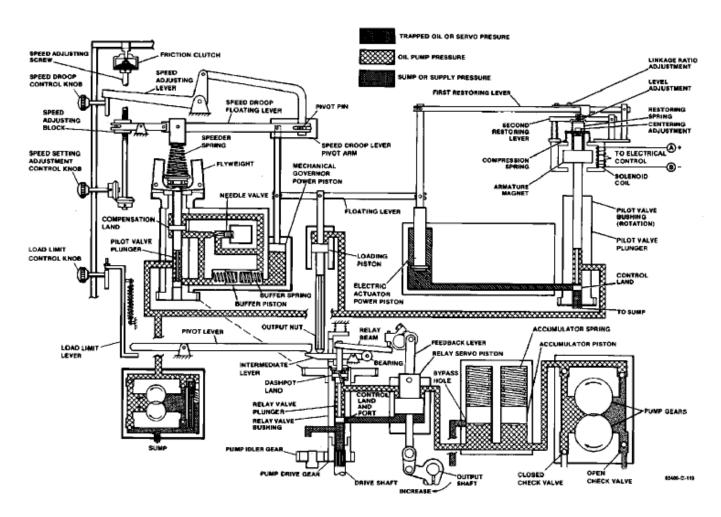
### References

#### Manual Title

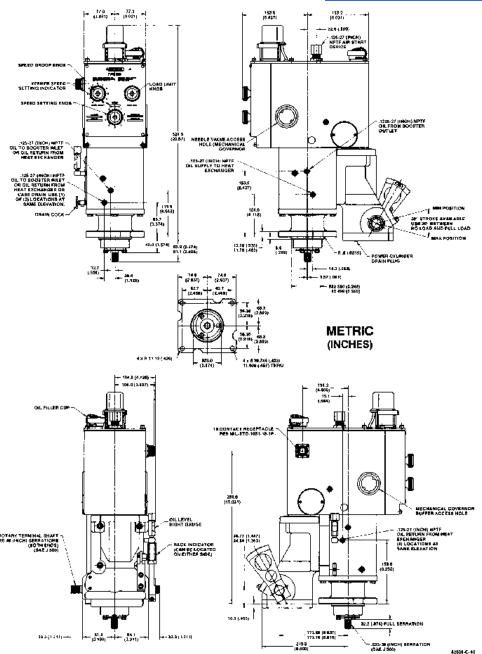
- 25071 Oils for Hydraulic Controls
- 36641 Governor Oil Heat Exchanger
- 36684 Booster Servomotor
- 36693 PG Base Assemblies
- 82340 EGB Proportional Governor/Actuator

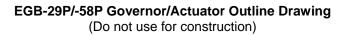
#### Product

- Spec. Title
- 82414 2500 Speed Control
- 82390 2301A Load Sharing and Speed Controls
- 82021 2301A Speed Control



EGB-29P/-58P Governor/Actuator Schematic Diagram





### WOODWARD

PO Box 1519, Fort Collins CO, USA 80522-1519 1000 East Drake Road, Fort Collins CO 80525 Tel.: +1 (970) 482-5811 • Fax: +1 (970) 498-3058 www.woodward.com

#### **Distributors & Service**

Woodward has an international network of distributors and service facilities. For your nearest representative, call the Fort Collins plant or see the Worldwide Directory on our website.

This document is distributed for informational purposes only. It is not to be construed as creating or becoming part of any Woodward contractual or warranty obligation unless expressly stated in a written sales contract.

Copyright © Woodward 1983–2001, All Rights Reserved

